

TABLE OF CONTENTS

Welcome
Quality Standard Features
Texture, Colors & Profiles
Club
Regent9-1
Sedona
Oxford
Moderno
Base Standard Specification Guide
Grill Base Specification Guide
Wall Cabinet Specifications Guide
Tall Cabinet Specification Guide
Accessory Specifications Guide
Bar-Back Guide
Fusion Cabinet Combinations
Information & General Care
Warranty & Claims
Customer Care



CABINETRY AT ITS BEST

We invite you to experience "cabinetry at its best," which means creating an all-around priceless business experience. We offer the perfect cabinet solution for a wide range of outdoor spaces. But we don't stop there. As a business partner, we strive to provide value, customer service, and efficient delivery to secure your decision to choose only Innovation Cabinetry for all your outdoor cabinetry needs.

OUR PROMISE















Endura has more than 2600+ items in the Collection. The possibility offered by Innovation Cabinetry's Endura Collection makes living outdoors a unique experience by providing versatility, style, and durability all in one collection. Outdoor living opens up a whole new business experience for you, and a whole new living experience for your customers.

INNOVATION CABINETRY

We are an American company headquartered in Tampa, Florida. We source and distribute high-quality cabinetry for designers, contractors, and builders. Our mission is to ensure our products are expertly crafted to last a lifetime.



STANDARD FEATURES





With a recycle code 2, this product is easily recycled into usable products for home and garden



Discover the excellence of American-made outdoor cabinetry.



Ensure years of worry-free enjoyment



TEXTURES & COLORS

Matte and Decograin textures offer a soft-touch, with resistance to fingerprints and smudges.

FINISHES



Solid Matte

Decograin

Brown Walnut

SOLID MATTE

White Oak



Barnwood Gray Color accuracy is not exact on a digital print or computer screen. Request a sample before placing an order.

EDGE PROFILES

Endura door and drawer fronts come complete with complementing outside edge profiles. Each profile is carefully selected to harmonize with the door fronts creating a finished and sophisticated look.



GLIDE-STYLE

Endura cabinetry features two glide-style options, both ensure long-lasting use and reliability.

Maintenance-Free integrated glide built directly into the drawer wall. Soft-close full extension stainless steel glide.



SOFT-CLOSE SYSTEM Stainless steel soft-close glides with full extension. Glides support up to 70lbs and have a two (2) year warranty. An additional charge applies



POLY-GLIDE SYSTEM The integrated poly-glide design allows for smooth, easy drawer operation. This maintenance-free option comes with a lifetime warranty.

CLUE

- The Club profile is a perfect marriage of traditional and contemporary styling
- Fully constructed of 0.75" HDPE for long-lasting beauty
- Euro-style frameless cabinet for ample storage space
- Hidden joinery for a beautiful exterior finish with no visible fasteners
- Matching interior and exterior finish for a flawless look
- One-piece, full overlay door with precision horizontal grooves within a stylized flat border
- Door and drawer have a finished beveled outside edge for an elegant profile
- Soft-close door hinges feature a hydraulic mechanism to close in complete silence
- Optional decorative end and back panels match the door profile
- Offered in 6 solid matte and 3 wood grain finishes (page 6)





REGENT

- The Regent profile is a traditional style cabinet with plenty of classical charm
- Fully constructed of 0.75" HDPE for long-lasting beauty
- Euro-style frameless cabinet for ample storage spaceHidden joinery for a beautiful exterior finish with no visible fasteners
- Matching interior and exterior finish for a flawless look
- One-piece, full overlay door with precision horizontal grooves within a stylized flat border
- Door and drawer have a finished ogee outside edge for an elegant profile
- Soft-close door hinges feature a hydraulic mechanism to close in complete silence
- Optional decorative end and back panels match the door profile
- Offered in 6 solid matte and 3 wood grain finishes (page 6)





SEDONA

- Sedona is a Shaker-style profile for a contemporary, minimalistic appearance
- Fully constructed of 0.75" HDPE for long-lasting beauty
- Euro-style frameless cabinet for ample storage space
- Hidden joinery for a beautiful exterior finish with no visible fasteners
- Matching interior and exterior finish for a flawless look
- One-piece, full overlay door with precision horizontal grooves within a stylized flat border
- Door and drawer have a finished beveled outside edge for an elegant profile
- Soft-close door hinges feature a hydraulic mechanism to close in complete silence
- Optional decorative end and back panels match the door profile
- Offered in 6 solid matte and 3 wood grain finishes (page 6)





OXFORD

- The Oxford profile resembles the popular V-grooved style for a farmhouse appearance
- Fully constructed of 0.75" HDPE for long-lasting beauty
- Euro-style frameless cabinet for ample storage space
- Hidden joinery for a beautiful exterior finish with no visible fasteners
- Matching interior and exterior finish for a flawless look
- One-piece, full overlay door with precision horizontal grooves within a stylized flat border
- Door and drawer have a finished beveled outside edge for an elegant profile
- Soft-close door hinges feature a hydraulic mechanism to close in complete silence
- Optional decorative end and back panels match the door profile
- Offered in 6 solid matte and 3 wood grain finishes (page 6)





MODERNO

- The Moderno profile design is sleek, angular, and straightforward
- Fully constructed of 0.75" HDPE for long-lasting beauty
- Euro-style frameless cabinet for ample storage space
 Hidden joinery for a beautiful exterior finish with no visible fasteners
- Matching interior and exterior finish for a flawless lookOne-piece, full overlay door with precision horizontal grooves within a stylized flat border
- Door and drawer have a finished beveled outside edge for an elegant profile
- Soft-close door hinges feature a hydraulic mechanism to close in complete silence
- Optional decorative end and back panels match the door
- Offered in 6 solid matte and 3 wood grain finishes (page 6)



SPECIFICATIONS GUIDE BASE CABINETS

BASE FULL HEIGHT DOOR WIDTH HEIGHT DEPTH 12 34.5 24, 27, 30 **AVAILABLE IN ALL** 34.5 24, 27, 30 **STYLES AND COLORS** 18 34.5 24, 27, 30 1 door. 21 34.5 24, 27, 30 Includes

adjustable shelf.

BASE FULL HEIGHT DOORS

WIDTH	HEIGHT	DEPTH	
24	34.5	24, 27, 30	AVAILABLE IN ALL
27	34.5	24, 27, 30	STYLES AND COLORS
30	34.5	24, 27, 30	2 door.
33	34.5	24, 27, 30	Includes full-depth
36	34.5	24, 27, 30	adjustable shelf.

AVAILABLE IN ALL

Includes full -depth

adjustable shelf.

2 door, 1 upper drawer.

STYLES AND COLORS



BASE MULTI-DRAWER

OOR & DRAWER	WIDTH	HEIGHT	DEPTH	
_	12	34.5	24, 27, 30	AVAILABLE IN ALL
	15	34.5	24, 27, 30	STYLES AND COLORS
	18	34.5	24, 27, 30	1 door, 1 upper drawer.
	21	34.5	24, 27, 30	Includes full-depth adjustable shelf.

WIDTH HEIGHT DEPTH

21 34.5 24, 27, 30 24 34.5 24, 27, 30

12 34.5 24, 27, 30 AVAILABLE IN ALL 15 34.5 24, 27, 30 STYLES AND COLORS

18 34.5 24, 27, 30 2 drawer.

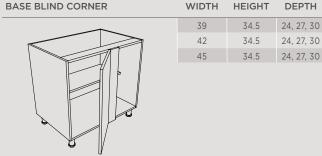


AWER & DOOR	WIDTH	HEIGHT	DEPTH
_	24	34.5	24, 27, 30
	27	34.5	24, 27, 30
	30	34.5	24, 27, 30
	33	34.5	24, 27, 30
	36	34.5	24, 27, 30

J				
SE MULTI-DRAWER	WIDTH	HEIGHT	DEPTH	
SE MOLII-DRAWER		-		
	12	34.5	24, 27, 30	AVAILABLE IN ALL
	15	34.5	24, 27, 30	STYLES AND COLORS
	18	34.5	24, 27, 30	3 drawer.
	21	34.5	24, 27, 30	
	24	34.5	24, 27, 30	

SPECIFICATIONS GUIDE BASE CABINETS

ASE DIAGONAL CORNER	WIDTH	HEIGHT	DEPTH	
	36	34.5	24	AVAILABLE IN ALL
				STYLES AND COLORS
				1 adjustable shelf.
				Matches cabinets of 24" depth.
8				



\rightarrow	39	34.5	24, 27, 30	AVAILABLE IN ALL
	42	34.5	24, 27, 30	STYLES AND COLORS
	45	34.5	24, 27, 30	1 full-height door.
				Includes one half depth adjustable shelf and one 6"x30" filler overlay.
				Cabinet can be pulled for exact fit.



BASE BLIND CORNER

 39	34.5	24, 27, 30	AVAILABLE IN ALL
42	34.5	24, 27, 30	STYLES AND COLORS
45	34.5	24, 27, 30	1 door, 1 drawer.
			Includes one half depth adjustable shelf and one 6"x30" filler overlay.
			Cabinet can be pulled for exact fit.

WIDTH HEIGHT DEPTH



R WITH FALSE FRONT	WIDTH	HEIGHT	DEPTH	
	15	34.5	24, 27, 30	AVAILABLE IN ALL
	18	34.5	24, 27, 30	STYLES AND COLORS
	21	34.5	24, 27, 30	1 door with false drawer front.
				drawer front.

SINK BASE DOOR WITH FALSE FRONT					

וחי	DEPIR	
5	24, 27, 30	AVAILABLE IN ALL
5	24, 27, 30	STYLES AND COLORS
5	24, 27, 30	2 door with false drawer front.
5	24, 27, 30	drawer front.
5	24, 27, 30	



HT DOOR	WIDTH	HEIGHT	DEPTH	
	15	34.5	24, 27, 30	AVAILABLE IN ALL
	18	34.5	24, 27, 30	STYLES AND COLORS
	21	34.5	24, 27, 30	1 full-height door.
/				
/				

17 INNOVATIONCABINETRY.COM INNOVATIONCABINETRY.COM 18

SPECIFICATIONS GUIDE BASE CABINETS

WIDTH HEIGHT DEPTH SINK BASE 2 FULL DOORS 27 34.5 24, 27, 30 **AVAILABLE IN ALL** 34.5 24, 27, 30 **STYLES AND COLORS** 36 34.5 24, 27, 30 2 full-height doors.



SINK BASE FARMHOUSE

	WIDTH	HEIGHT	DEPTH
	30	34.5	24, 27, 30
	33	34.5	24, 27, 30
- 1	36	34.5	24, 27, 30
- 1			

AVAILABLE IN ALL STYLES AND COLORS

2 door farmhouse or apron-front.

Includes removable faceplate with 4-quick release clips for easy in-field modifications.

SINK BASE 1 DOOR, BOTTOM DRAWER WIDTH HEIGHT DEPTH 15 34.5 24, 27, 30 **AVAILABLE IN ALL** 34.5 24, 27, 30 **STYLES AND COLORS** 21 34.5 24, 27, 30 1 door and 1 drawer

WIDTH HEIGHT DEPTH

15 34.5 24, 27, 30 **AVAILABLE IN ALL**

21 34.5 24, 27, 30 1 pullout, full-

18 34.5 24, 27, 30 **STYLES AND COLORS**

height door.

15" includes 1

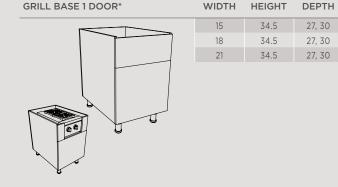
wastebasket. 18" & 21" includes 2 wastebaskets



SINK BASE 2 DOOR, BOTTOM DRAWER	WIDTH	HEIGHT	DEPTH	
	24	34.5	24, 27, 30	AVAILABLE IN ALL
	27	34.5	24, 27, 30	STYLES AND COLORS
	30	34.5	24, 27, 30	2 door and 1 drawer
	33	34.5	24, 27, 30	at base.
	36	34.5	24, 27, 30	

WASTEBASKET 1 DOOR, 1 DRAWER	WIDTH	HEIGHT	DEPTH	
	15	34.5	24, 27, 30	AVAILABLE IN ALL
	18	34.5	24, 27, 30	STYLES AND COLORS
	21	34.5	24, 27, 30	1 Door and 1 drawer.
				15" includes 1 wastebasket.
				18" & 21" includes 2 wastebaskets
15" Single				

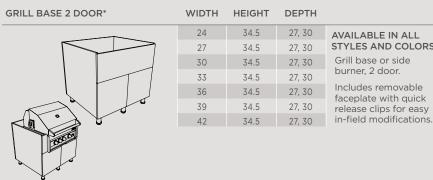
SPECIFICATIONS GUIDE BASE CABINETS



;	27, 30	AVAILABLE IN ALL
	27, 30	STYLES AND COLORS
,	27. 30	Grill hase or side

burner, 1 door.

Includes removable faceplate with quick release clips for easy in-field modifications.



34.5 27, 30 AVAILABLE IN ALL 34.5 27, 30 STYLES AND COLORS 34.5 27, 30 Grill base or side faceplate with quick

GRILL BASE 4 DOOR* WIDTH HEIGHT DEPTH 45 34.5 27, 30 **AVAILABLE IN ALL** 34.5 27, 30 STYLES AND COLORS 34.5 27, 30 4 door, grill 34.5 27, 30 base cabinet. 34.5 27, 30 60 34.5 27, 30 63 34.5 27, 30

GRILL BASE EGG 1 DRAWER

GRILL	BASE E	GG 1 DO	OR	WIDTH	HEIGHT	DEPTH	
			_	21	34.5	27, 30	AVAILABLE IN ALL
				21	34.5	27, 30	STYLES AND COLORS
							1 door, Egg/Kamado grill base cabinet.

WIDTH HEIGHT DEPTH



9*	

36	AVAILABLE IN ALL
	STYLES AND COLORS
	1 drawer, Egg/ Kamado grill base cabinet.

*WARNING: All grills and side burners must be installed using an insulated liner to prevent damaging cabinets.

19 INNOVATION CABINETRY. COM

BASE WASTEBASKET 1 DOOR

SPECIFICATIONS GUIDE WALL CABINETS



WIDTH HEIGHT DEPTH 21 15 12 AVAILABLE IN ALL STYLES AND COLORS 1 door, no shelf.

ALL CABINET 1 DOOR	WIDTH	HEIGHT	DEPTH	
	21	24	12	AVAILABLE IN ALL STYLES AND COLORS 1 door, 1 shelf. Includes 1 full- depth shelf.





L CABINET 2 DOOR	WIDTH	HEIGHT	DEPTH	
	24	15	12	AVAILABLE IN ALL
	27	15	12	STYLES AND COLORS
	30	15	12	2 door, no shelf.
	36	15	12	

_				
WALL CABINET 2 DOOR	WIDTH	HEIGHT	DEPTH	
_	24	24	12	AVAILABLE IN ALL
	27	24	12	STYLES AND COLORS
	30	24	12	2 door.
	36	24	12	Includes 1 full- depth shelf.

WIDTH	HEIGHT	DEPTH	
24	30	12	AVAILABLE IN ALL
27	30	12	STYLES AND COLORS
30	30	12	2 door.
33	30	12	Includes 2 full-
36	30	12	depth shelves.
	24 27 30 33	24 30 27 30 30 30 33 30	24 30 12 27 30 12 30 30 12 33 30 12

SPECIFICATIONS GUIDE WALL CABINETS

WALL CABINET NO DOOR	WIDTH	HEIGHT	DEPTH		WALL CABINET NO DOOR
	21	15	12	AVAILABLE IN ALL	
	24	15	12	STYLES AND COLORS	
	27	15	12	No door, no shelf.	
	30	15	12		
	36	15	12		
WALL CABINET NO DOOR	WIDTH	HEIGHT	DEPTH		WALL CABINET 24 DEEP 1 D
	12	30	21	AVAILABLE IN ALL	
	18	30	21	STYLES AND COLORS	

21 30 21 No door.

Includes 2 full-depth

24 30 21

30 30 21

36 30 21

WIDTH	HEIGHT	DEPTH	
21	15, 24	24	AVAILABLE IN ALL STYLES AND COLORS
			1 door.
			15" includes no shelf.
			24" includes 2 full- depth shelves.

WIDTH HEIGHT DEPTH

21 24 12 AVAILABLE IN ALL 24 24 12 STYLES AND COLORS

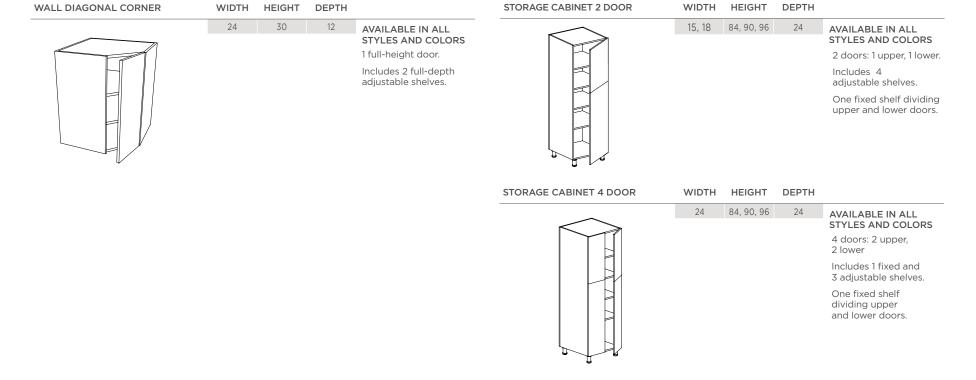
30 24 12 Includes 1 full-depth 36 24 12 shelf.

LL CABINET 24 DEEP 2 DOOR	WIDTH	HEIGHT	DEPTH	
	24	15, 24	24	AVAILABLE IN ALL
	27	15, 24	24	STYLES AND COLORS
	30	15, 24	24	2 door.
	36	15, 24	24	15" Cabinet, no shelf
				24" Cabinet 1 full- depth adjustable shelf

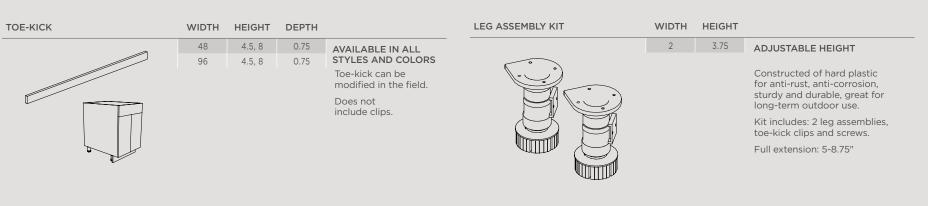
V				
L CABINET 24 DEEP NO DOOR	WIDTH	HEIGHT	DEPTH	
	21	15, 24	24	AVAILABLE IN ALL
	24	15, 24	24	STYLES AND COLORS
	27	15, 24	24	No door.
	30	15, 24	24	15" includes no shelf.
	36	15, 24	24	24" includes 1 full-
				depth shelf.

21 INNOVATIONCABINETRY.COM INNOVATIONCABINETRY.COM 22


SPECIFICATIONS GUIDE WALL & STORAGE CABINETS



ACCESSORY







23 INNOVATION CABINETRY. COM INNOVATION CABINETRY. COM 24

ACCESSORY



ACCESSORY DECOR END PANELS

PANEL 15" TALL	WIDTH	HEIGHT	DEPTH		PANEL 24" TALL	WIDTH	HEIGHT	DEPTH	
	21	15	0.75	AVAILABLE IN ALL		21	24	0.75	AVAILABLE IN ALL
	24	15	0.75	STYLES AND COLORS		24	24	0.75	STYLES AND COLORS
	27	15	0.75	Decor end panels are		27	24	0.75	Decor end panels are
	30	15	0.75	designed to match the door profiles		30	24	0.75	designed to match the door profiles
	36	15	0.75	for standalone or		36	24	0.75	for standalone or
				island installation.					island installation.

PANEL 30" TALL	WIDTH	HEIGHT	DEPTH		PANEL 36" TALL	WIDTH	HEIGHT	DEPTH	
	2	30	0.75	AVAILABLE IN ALL		12	36	0.75	AVAILABLE IN ALL
	15	30	0.75	STYLES AND COLORS		15	36	0.75	STYLES AND COLORS
	18	30	0.75	Decor end panels are		18	36	0.75	Decor end panels are designed to match the door profiles
	21	30	0.75	designed to match the door profiles		21	36	0.75	
	24	30	0.75	for standalone or		24	36	0.75	for standalone or
	27	30	0.75	island installation.		27	36	0.75	island installation.
	30	30	0.75			30	36	0.75	
	33	30	0.75			33	36	0.75	
	36	30	0.75			36	36	0.75	
	39	30	0.75			39	36	0.75	
	42	30	0.75			42	36	0.75	
	45	30	0.75			45	36	0.75	
	48	30	0.75			48	36	0.75	
	51	30	0.75			72	36	0.75	
	54	30	0.75			96	36	0.75	
	57	30	0.75						
	60	30	0.75						
	63	30	0.75						
	72	30	0.75						
	96	30	0.75						

| 25 INNOVATION CABINETRY. COM INNOVATION CABINETRY. COM

installation.



BAR-BACKS



Endura bar-back cabinetry is designed with a raised 6" high backsplash. This raised cabinet back allows the cantilevering of countertop material to create a bar-height counter. A bar-back cabinet can help create a definition between the kitchen and the rest of the outdoor living area.

Endura bar-backs are seamlessly built into the side of the cabinet base. This unique build provides cabinet strength and durability with a flawless finish.

BAR-BACKS ARE AVAILABLE IN THE FOLLOWING CABINETS

All Base Cabinets | Sink Bases | Multi Drawer Cabinets | Wastebaskets | All Grill Bases

Bar-back cabinets have optional Décor End and Back panels to match the door profile for standalone or island installation. Décor End and Back panels compliment the door profile and are factory installed.

To order, choose SKUs with DL (Décor Left), DR (Décor Right), or B (Decor Both Ends) in the SKU nomenclature.

Décor End Back panels are an accessory purchased separately and installed in the field.







Reference the Endura Specification Book for detailed information.

ENDURA FUSIONS

Endura Outdoor Fusions are cabinet combinations grouped to create beautiful, functional layouts. Create your own perfect combination or borrow one of these, and start living outdoors! Combinations do not include, counter tops, grills or appliances.



ADAGIO

WIDTH	96	AVAILABLE IN ALL ST	YLES AND COLORS			
HEIGHT	34.5					
DEPTH	27	(1) EN-B36-27-DL	ISLAND OPTION			
		(1) EN-BG42-27	(1) EN-DEB9630			
		(1) EN-BWB18-27-PF-DR	(1) EN-TK96			
		(1) EN-TK-96				
		(1) EN-TK-48				

(1) EN-BWB15-27-PF-DL ISLAND OPTION

(1) EN-DB15-3-27-DR (1) EN-TK48 (1) EN-TK96 (1) EN-DEB7230 (1) EN-TK96

GRILL KING

	WIDTH	126	
	HEIGHT DEPTH	34.5 27	AVAILABLE IN ALL STYLES AND COLORS To be used with stand alone grill. Cabinets flank both sides of the grill.
			(1) EN-B24-27 (1) EN-BWB21-27-PS FREESTANDING 36" GRILL (1) EN-B24-27 (1) EN-DB21-3-27 (2) EN-TK96 (1) EN-TK48
FREEMONT			
	WIDTH	72	AVAILABLE IN ALL STYLES AND COLORS
	HEIGHT	34.5	

ENDURA FUSIONS



PARKWAY

LEFT WIDTH	96	AVAILABLE IN ALL STYLES AND COL				
HEIGHT	34.5					
RIGHT WIDTH	96	SHOWN AS RIGHT SIDE PENINSULA				
		(1) EN-SB30-27 (1) EN-BWB21-27-PF (1) EN-BBC45-27-RF	(1) EN-B12-27-L (1) EN-BG42-27 (1) EN-DB15-2-27 (2) EN-F330 (4) EN-TK96 (1) EN-DEB9630			



UPTOWNER

WIDTH	60	AVAILABLE IN ALL STYLES AND COLORS				
HEIGHT	34.5					
DEPTH	27	(1) EN-BWB18-PF	ISLAND OPTION			
		(1) EN-BG42-27	(1) EN-DEB6030			
		(1) EN-TK96	(1) EN-TK96			
		(1) EN-TK48				



TROPICALE

WIDTH	96	AVAILABLE IN ALI	L STYLES AND COLORS
HEIGHT	34.5		
DEPTH	27	(1) EN-B21-27-L	ISLAND OPTION
		(1) EN-B18-27-L	(1) EN-DEB9630
		(1) EN-BG36-27	(1) EN-TK96
		(1) EN-BWB21-27-PS	
		(2) EN-TK96	

29 INNOVATIONCABINETRY.COM

ENDURA FUSIONS







SOMMERSET

WIDTH	66	AVAILABLE IN ALL STYLES AND COLORS			
HEIGHT	34.5				
DEPTH	27	(1)EN-BG15-27-L	ISLAND OPTION		
		(1) EN-BG36-27	(2) EN-DEB3330		
		(1) EN-BWB15-27-PS	(1) EN-TK96		
		(1) EN-TK48			
		(1) EN-TK96			

BUNGALOW

WIDTH	96	AVAILABLE IN ALL STYLES AND COLORS	
HEIGHT	34.5 27	(1) EN-BG21-27-L	ISLAND OPTION
DEPT		(1) EN-B18-27-L	(1) EN-DEB9630
		(1) EN-BG36-27	(1) EN-TK96
		(1) EN-BWB21-27-PS	(., =
		(1) EN-TK96	
		(1) EN-TK48	

BERMUDA

WIDTH	72	AVAILABLE IN A	LL STYLES AND COLORS
HEIGHT	34.5		
DEPTH	27	(1) EN-B18-27-L	ISLAND OPTION
		(1) EN-BG36-27	(1) EN-DEB7230
		(1) EN-B18-27-R	(1) EN-TK96
		(1) EN-TK96	
		(1)EN-TK48	

ENDURA FUSIONS







ADVENTURER

WIDTH	72	AVAILABLE IN ALL STYLES AND COLORS	
HEIGHT	34.5		
DEPTH	27	(1) EN-BG18-27-L-DL (1) EN-BG36-27 (1) EN-B18-27-RF-DL (1) EN-TK96 (1)EN-TK48	(1) EN-DEB7230

BOUNTY

WIDTH	66	AVAILABLE IN ALL STYLES AND COLORS			
HEIGHT	34.5	To be used with stand alone grill. Cabinets flank both sides of the grill.			
DEPTH	27				
		(1) EN-BG15-27-L (1) EN-BG36-27 (1) EN-B15-27-R (1) EN-TK96 (1)EN-TK48	ISLAND OPTION (2) EN-DEB3330 (1) EN-TK96		

THE CLASSIC

LEFT WIDTH	66	AVAILABLE IN ALL STYLES AND COLORS	
HEIGHT	34.5	SHOWN AS A LEFT SIDE PENINSULA	
RIGHT WIDTH	96		
		(1) EN- DB15-3-27	(1) EN-F330
		(1) EN-SB24-27	(2) EN-DEB3330
		(1) EN-F330-27	(1) EN-TK-96
		(1) EN-BBC39-27-L	
		(1) EN-BG45-27	
		(1) EN-B12-27-R	
		(2) EN-TK-96	

31 INNOVATIONCABINETRY.COM INNOVATIONCABINETRY.COM

INFORMATION

MAXIMUM RESILIENCY MEANS MINIMAL MAINTENANCE

Endura cabinetry is built to be UV and weather resistant. Crafted from high-density polyethylene (HDPE), Endura is built to withstand rigorous daily outdoor and indoor use. To keep Endura cabinetry looking good, follow these simple cleaning instructions.

GENERAL CARE CARE

- Clean regularly with a standard soap and water solution and a soft cotton cloth.
- Acceptable cleaners: 10% chlorine bleach dilution, hand washing liquid soap, glass cleaner, ammonia, furniture polish.
- If debris or grease appears on the surface, spray the affected area with a garden hose. If necessary, remove excess dirt and debris by scrubbing with a soft bristle brush or sponge.
- Allow the material to air dry or use a soft towel to remove excess moisture.
- A pressure washer with no greater than 1500 PSI may be used to remove dirt, dust, or other types of airborne particulates. Use a wide angled (40° >) spray nozzle and do not direct the sprayer less than 8" from the cabinetry surface.

AVOID THE FOLLOWING CLEANING PRODUCTS

- Chemical cleaners, sprays, and hard scrubbers.
- Spic & Span which contains abrasives Sodium Carbonate and Sodium Silicate
- Tilex which contains Sodium Hypochlorite.
- Comet which contains abrasives Calcium Carbonate and Sodium Carbonate.

HARDWARE CLEANING CARE

Decorative surface hardware such as drawer and door pulls, and knobs should be stainless steel, with stainless steel screws for best results. Refer to the hardware manufacturer's recommendations for the cleaning of stainless steel hardware.

Hinges and optional soft-close glides require little to no maintenance. Should dust or debris appear on the surface of a hinge or glide, remove using a soft bristle brush or toothbrush.

Apply spray lubricant such as WD-40 to the hinge. Then open and close the cabinet door a few times so the lubricant can work into the hinge while its parts are in motion.

CAUTION: Storing open containers of caustic chemicals inside the cabinets can be corrosive to the hinges.

7-10 DAY DELIVERY

Quicker turn around time equal faster revenue influx. Innovation Cabinetry is committed to providing a 7-10 Day Delivery Guarantee for most orders upon order confirmation and payment. Fast delivery allows you to keep revenue flowing and show your customers you are committed to their projects.

ASSEMBLY

Endura products are fully assembled for efficient transport and the preservation of goods during transportation. As made-to-order cabinetry, there are no refunds or returns on Endura products. Your Innovation Sales Account Manager can provide ordering and design assistance to ensure order accuracy.

EASY INSTALLATION

Your Endura outdoor kitchen arrives fully assembled. Installation is straightforward using standard hand tools. Some installations can be installed in as little as one day.

RECYCLE | REUSE | REPURPOSE Innovation Cabinetry is working hand in hand with our HDPE supplier to ensure we manufacture our products responsibly. Through the TAKE-BACK Program, we can recycle 90% of our refuse from the manufacturing process into usable post-industrial products.

Creating a recycling program with our supplier enables us to reduce the burden on landfills while minimizing our demand for new raw materials.

Once the HDPE scraps from the manufacturing process are collected, they are returned to the supplier and entered into their recycling process. Once processed, the material is sold to third parties or reused by other manufacturers.



WARRANTY

ENDURA CABINETS LIFETIME LIMITED WARRANTY

Thank you for purchasing Innovation Cabinetry, LLC's high-quality cabinetry products! We trust that our products will bring you many years of outstanding service and appearance.

Innovation Cabinetry, LLC warrants that Endura cabinetry products shall be free from defects in material and workmanship under the following conditions:

This Warranty applies only to first quality High-Density Polyethylene (HDPE) cabinet carcasses, doors, drawers, and shelves manufactured by Simmetry Manufacturing, LLC, for Innovation Cabinetry, LLC, purchased from an authorized retailer. It is only applicable to properly installed products used in residential applications within the United States by the original purchaser, and it is not transferable. Hinges and leveling legs are provided with a five (5) year limited warranty. Optional factory-installed metal drawer glides have a two (2) year limited warranty. Both warranties are subject to the same conditions, exclusions, and limitations detailed herein.

This Warranty does not cover normal wear and tear, accidents, spills, improper cleaning, misuse, improper installation, abuse, accidents, negligence, alterations, unauthorized repairs, commercial use, exposure or contact with caustic chemicals, and any other cause of damage unrelated to a defect in workmanship or material. In addition, environmental conditions, lighting, and surrounding colors can affect the perception of the colored finish and sunlight and other conditions can cause natural aging of the finish. These are not defects covered by this Warranty.

Under the terms of this Warranty, Innovation Cabinetry, LLC, in its sole discretion, will determine the appropriate remedy and will either repair or replace the defective item or parts. Refunds are generally not available. Innovation Cabinetry, LLC cannot guarantee that these replacements will match the residential application's original components' colors, hues, sheens, textures, finish, or appearance.

The repair or replacement of an item or part does not extend the duration of the warranty period or start a new warranty period. In-home inspection fees, transportation of the product to and from the retail store, and to and from Innovation Cabinetry, LLC, if required for repairs are the responsibility of the purchaser.

HDPE is a manufactured product sourced by Simmetry Manufacturing, LLC. Colors are subject to availability and may be changed or discontinued over time. Innovation Cabinetry, LLC reserves the right to alter design, specifications, and material without obligation to make similar changes to products previously manufactured.

If a warranty claim is filed after a product or color is discontinued, Innovation Cabinetry, LLC reserves the right to honor the Warranty in one of the following fashions:

■ To replace the affected component with a new component of the same style.

- To replace the affected component and any other component(s) in the residential application to achieve a reasonably uniform appearance with a similar and comparable product style to the initially purchased style.
- Refund the purchase price of the defective component.

This Warranty is provided only under the following conditions:

Proper safeguards are incorporated in the use and care of cabinets in accordance with local building codes and Innovation Cabinetry's Installation Guide and Cabinet Cleaning and Care Guidelines including:

- 1. Proper installation
- 2. Protection against contact with extreme heat and harmful substances.
- Adherence to appliance manufacturers' specifications for installation and ventilation of cabinets.


This Warranty shall become void if the cabinets are in any way modified, improperly installed, or damaged before or during the installation process.

THE LIMITED WARRANTY IS THE EXCLUSIVE WARRANTY OF INNOVATION CABINETRY, LLC. THIS LIMITED WARRANTY IS EXTENDED IN LIEU OF AND TO THE EXCLUSION OF ALL OTHER WARRANTIES, EXPRESS, IMPLIED, OR STATUTORY, INCLUDING ANY IMPLIED WARRANTY OF MERCHANTABILITY OR FITNESS FOR A PARTICULAR PURPOSE. IN NO EVENT SHALL INNOVATION CABINETRY, LLC'S LIABILITY EXCEEDS THE BUYER'S PURCHASE PRICE. THE LIMITED WARRANTY RUNS ONLY TO THE ORIGINAL END-USER OF THE PRODUCTS. THE LIMITED WARRANTY IS NOT INTENDED TO, AND DOES NOT, RUN TO ANY SUBSEQUENT BUYER OR END-USER, NOR TRANSFERRED TO ANY OTHER PERSON, UNLESS OTHERWISE SPECIFICALLY STATED IN WRITING BY AN OFFICER OF INNOVATION CABINETRY, LLC. IN NO EVENT SHALL INNOVATION CABINETRY, LLC BE LIABLE TO THE END-USER OR ANY THIRD PARTY FOR SPECIAL, COLLATERAL, INCIDENTAL, CONSEQUENTIAL OR PUNITIVE DAMAGES.

This Warranty gives you specific legal rights, and you may have other rights, which vary from state to state. Some states do not exclude or limit incidental or consequential damages, so the above limitations or exclusions may not apply.

SUBMITTING A CLAIM

- Provide the original dated sales receipt with the names and sizes of the products claimed as proof of purchase from an Innovation Cabinetry Dealer.
- Include photographs from multiple angles and close-ups of the damage/s with an explanation of the claim, including sizes and type of the products.
- Submit the claim with attachments to customerservice@innovationcabinetry.com or Innovation Cabinetry, 7030 Anderson Road; Tampa, FL 33617.
- Replacement of affected cabinet, parts, or components is at the sole discretion of Innovation Cabinetry, LLC.



CUSTOMER CARE

FOR THE HOMEOWNER

InnovationCabinetry.com

Our website offers many ways to inspire you to live outdoors with solutions in beautiful outdoor cabinetry. Highlights include:

- View inspirational designs and photos
- Visual details of door by style
- Consumer education about cabinetry care and our lifetime warranty

FOR DESIGNERS AND DEALERS

InnovationCabinetry.com

If you're not currently registered for InnovationCabinetry.com, you could be missing important product and brand information. It's quick and easy, so visit the site and register today. It will enable you to:

- Place an Ready-to-Assemble (RTA) order or download the Endura order
- Download or order product literature, like the product brochure, specification, and price books
- Access state-of-the-art design resources; 2020 Design and SketchUp
- Order color swatches and door samples, and more from the shopping cart or Endura order form

CUSTOMER CARE RESOURCES

Electronic means are convenient, but sometimes you need to talk to someone.

At Innovation Cabinetry, every account may be assigned a Sales Account Manager who is there to help. Your Sales Account Manager can:

- Place an order
- Follow up on orders or track delivery progress
- Discuss product situations or address invoice questions
- Assist with designs and quotes

Additional assistance is available through Customer Service:

Tampa: 888,206,1088 Dallas: 888.290.9770

Email: customerservice@innovationcabinetry.com

Your Innovation Cabinetry Sales Account Manager is there to help you every step of the way. Make sure to contact them whenever you have questions,

concerns, or need information.

WHAT YOU NEED TO KNOW

Endura pairs quality USA craftsmanship with cutting-edge innovation. Constructed in HDPE, this outdoor kitchen collection offers elegance with casual sophistication.

Careful detailing has gone into the design and execution of each piece, from the well-crafted door embossing and edging to the innovative, patented hidden joinery technology for solid joints. The innovative materials, advanced manufacturing, and thoughtful design allow Endura to synthesize classic styling with a modern twist.



DURABLE CONSTRUCTION

The 0.75" marine-grade HDPE is UV and weather-resistant. Cabinets will never rot, delaminate, or splinter and never need refinishing.



INNOVATIVE TECHNOLOGY
Uniquely constructed with an hidd Uniquely constructed with an hidden patented joinery technology for a beautiful finish with no visible fasteners.



MADE IN THE USA

Discover the excellence of American made outdoor cabinetry. Endura is manufactured and hand-assembled in Tampa, Florida with materials sourced from American companies.



LIMITED LIFETIME WARRANTY

Assures the cabinetry you are buying is of good quality and without manufacturing defects, for years of worry-free enjoyment.



Easy-to-clean surfaces means you spend more time enjoying your cabinetry and less time cleaning them.



100% RECYCLABLE

HDPE has a recycling code of 2, which means at the end of its lifetime, it is easily recycled into usable products for home and garden.



We are a proud member of the National Kitchen & Bath Association (NKBA), a non-profit trade group that promotes professionalism in the kitchen and bath industry.

INNOVATIONCABINETRY.COM 38

GET SOCIAL WITH US!

Follow Innovation Cabinetry on Facebook, Instagram and Pinterest for design inspiration and tips to make your space both functional and beautiful!



We love to see your projects. Tag us on Instagram @innovationcabinetry

SPECIAL NOTE: Throughout this brochure, the product names are intended to evoke the color and style of the material only and are not intended to indicate or describe the materials used in cabinetry manufacturing.

© 2023 Innovation Cabinetry LLC. All Rights Reserved. No image or information published in this publication may be reproduced, transmitted or copied (other than for the purposes of fair dealing, as defined in the Copyright Act 1968) without the express written permission of Innovation Cabinetry, LLC.





INNOVATION CABINETRY HEADQUARTERS - TAMPA

7030 Anderson Road | Tampa, Florida 33634 727-535-7667 | 888-206-1088 | fax 813-884-0007 | info@innovationcabinetry.com

INNOVATION CABINETRY - DALLAS

11925 N Stemmons FWY, Ste 190 | Dallas, Texas 75234 214-380-3660 | 888-290-9770 | fax 214-380-3661 | dallas@innovationcabinetry.com

Endura is manufactured for Innovation Cabinetry by Simmetry Manufacturing; Tampa, Florida.

GET SOCIAL WITH US:











